
CHARITABLE

IN REVIEW 2012-2013





The Alberta Gaming and Liquor Commission (AGLC) is responsible for the licensing and regulation of charitable gaming in Alberta. In accordance with the *Criminal Code* (Canada), the *Alberta Gaming and Liquor Act*, Gaming and Liquor Regulation, and AGLC policies, the AGLC's mandate is to:

- License, regulate and monitor gaming and liquor activities in Alberta;
- Define operating policies and procedures for gaming and liquor activities;
- Ensure integrity and social responsibility in the operation of gaming and liquor activities;
- Collect gaming and liquor revenue;
- Ensure business and program operations run efficiently and effectively;
- With industry and government, develop and implement programs and services to address problem gambling and promote responsible alcohol consumption; and
- Communicate to gaming and liquor stakeholders accurate and timely information.

Only licensed charitable or religious groups may conduct charitable gaming activities in Canada. This annual review provides information and reporting on the charitable aspects of Alberta's gaming model including:

- What is charitable:
- The Gaming Information for Charitable Groups (GAIN) program;
- Which groups are eligible for gaming licences;
- How to become a charitable gaming licensee;
- How charitable gaming funds are used;
- The amount generated by charities from each gaming activity; and
- How the province maintains the integrity of gaming activities.

All the reference material cited in this publication, such as specific terms and conditions for each gaming activity, is available on the AGLC website at aglc.ca.

The charitable component of our gaming model provides charitable and religious groups with the opportunity to benefit directly from gaming activities. Proceeds (revenues less expenses) from licensed charitable gaming events are earned by the charities that conduct the events.

Each year, thousands of charities and religious groups across the province continue to volunteer their time conducting bingos and casinos (table games), selling pull tickets, and holding raffles – activities that contribute valuable dollars to making a difference in Alberta's communities.

Service

Integrity

Balance

Contents

Message from the CEO	4
Overview	5
Charitable Gaming Revenue to Charities	5
Charitable Gaming Licences Issued	5
Charitable Gaming Facilities	5
Introduction	6
What is Charitable?	6
Charitable Gaming Proceeds	6
Charitable Gaming Integrity	7
Reporting Requirements	7
Online Information	8
Social Responsibility	8
Eligibility	9
What Groups are Eligible?	9
Eligible Groups Summary	10
Obtaining a Licence	13
Information for Charitable Groups	14
Uses of Proceeds	15
Allowable Uses of Proceeds Summary	16
Uses of Proceeds by Charitable Groups	21
First Nations Eligibility and Uses of Proceeds	23
Uses of First Nations Casino Proceeds	24
Gaming Licences in Effect and Associated Proceeds	25
Bingo	27
Highlights	27
Overview	27
Bingo Proceeds Summary	29
Casino	31
Highlights	31
Overview	31
Casina Dragada Summanu	ာ

Pull Tickets	34
Highlights	34
Overview	34
Pull Ticket Proceeds Summary	35
Raffles	37
Highlights	37
Overview	37
Raffle Proceeds Summary	38
Licence Fees	40
Licence Fee per Type of Event	40
Contact Information	41
If You Have Questions	41



Since joining the AGLC in September of 2012 as President and CEO, I have had the opportunity and pleasure to meet many of the charitable organizations benefitting from Alberta's charitable gaming model. In 2012-13 alone, nearly \$330 million was earned by Alberta charities from charitable gaming.

In addition to ensuring that charitable gaming proceeds are available for Alberta charities, the AGLC is responsible for licensing and regulating all charitable gaming activities. During 2012-13, the AGLC processed and issued almost 15,000 charitable gaming licences. We also inspected licensed gaming facilities and events, and I am pleased to report that in 99.8 per cent of cases, inspectors found charitable gaming activities to be in compliance with legislation and policy. This is a significant achievement given the number of charitable gaming events held in Alberta in 2012-13.

The AGLC also supports Alberta's volunteers by offering the Gaming Information for Charitable Groups (GAIN) program. The GAIN program aims to provide volunteers with a better understanding of the responsibilities and requirements associated with a gaming licence. In 2012-2013, an impressive 2,282 people participated in 189 GAIN sessions held in 52 communities throughout Alberta.

I want to acknowledge Alberta's volunteers for the part they play in creating vibrant and healthy communities throughout our beautiful province. Our staff look forward to serving you effectively to ensure that charitable gaming dollars continue to make a difference in Alberta communities.

Original signed by Bill Robinson President and CEO

Overview

Charitable Gaming Revenue to Charities

In 2012–13, almost \$330 million was earned by 14,002 charities through charitable gaming activities such as bingos, casinos, pull tickets and raffles.

(\$ millions) ¹	2012-13	2011–12	2010–11	2009–10	2008-09
Casino	247	239	231	234	252
Raffle	50	44	39	58	53
Pull Ticket	20	20	18	17	15
Bingo	13	11	12	14	15
Total Revenue to Charities	330	314	300	323	335

¹ For information on the data contained in the Charitable Gaming to Charities table above please refer to page 6.

Charitable Gaming Licences Issued¹

	2012–13	2011–12	2010–11	2009–10	2008–09
Bingo	843	741	857	771	1,057
Casino	3,473	3,405	3,524	3,494	3,471
Pull Ticket	218	161	241	192	283
Raffles over \$10,000	292	307	278	293	271
Raffles under \$10,000 ²	10,646	10,011	8,974	7,463	6,791
Total Charitable Gaming Licences Issued	15,472	14,625	13,874	12,152	11,873

¹ Bingo and Pull Ticket licences are generally in effect for two years. Licences for casinos and raffles are generally for a single event.

Charitable Gaming Facilities

	2012-13	2011–12	2010–11	2009–10	2008–09
Bingo Facilities					
Association Bingo Facilities	27	27	28	31	33
Private Operator Bingo Facilities	1	1	1	1	1
Total Licensed Bingo Facilities	28	28	29	32	34
Casino Facilities					
Traditional Casino Facilities	19	19	19	19	19
First Nations Casino Facilities	5	5	5	5	5
Total Charitable Gaming Licences Issued	24	24	24	24	24

² Licences for raffles under \$10,000 are issued from Alberta registry agents on behalf of the Alberta Gaming and Liquor Commission or through the AGLC website at aglc.ca. Groups must have an AGLC internet account to use the online option. For more information about the AGLC internet account please see page 8.

Introduction

What is Charitable?

To determine what constitutes a charitable or religious object or purpose, these four criteria are used:

- Advancement of education;
- Relief of poverty; and
- Other purposes beneficial to the community.

For further clarification on all four criteria, please refer to the AGLC's Charitable Gaming Policies Handbook available on the AGLC website at

Charitable groups can apply to participate in four types of licensed gaming activities:

- Bingo;
- Casino (table games);
- Pull Ticket; and
- Raffle.

Charitable Gaming Proceeds

Proceeds (revenues less expenses) from licensed charitable gaming events go directly to the charities that conduct the events. The proceeds are used to support community projects and initiatives for non-profit and volunteer organizations throughout Alberta. Charitable and religious groups conducting a casino event keep the proceeds from the table games, less a service fee for the facility operator. In a similar fashion, charities keep all the proceeds they earn from bingos, raffles and pull ticket sales after operating expenses.

A portion of the revenues from slot machines, electronic bingo and Keno also go to charities.

Data is collected from many sources and as such, this report is based on the following data:

- BINGOS: data is based on the current fiscal year for bingo events conducted at licensed bingo facilities and prior year data for bingo events conducted at community bingo facilities. Data from community bingos with gross sales under \$2,500 is not included.
- CASINOS: data is based on the current fiscal year. The total amount wagered on casino table games includes the total poker rake from poker table games (Maximum of \$5 per hand) and tournaments (10 per cent). The operator's fee from the poker rake is included under the expense column.
- PULL TICKET: data is based on the current fiscal year for pull tickets sold at licensed bingo facilities and prior year data for pull tickets sold in all other locations.
- RAFFLES: data is based on the current fiscal year for raffles with gross sales under \$10,000 and prior year information for raffles with gross sales over \$10,000.

Charitable Gaming Integrity

All gaming activities must comply with the Criminal Code (Canada), the Alberta Gaming and Liquor Act, Gaming and Liquor Regulation, and AGLC policies.

The AGLC is responsible for protecting the integrity and maintaining the accountability of Alberta's gaming activities. To achieve this, the AGLC works with charitable groups and the gaming industry to ensure that everyone who participates in a licensed gaming event has a fair chance to win and that events are carried out in accordance with the policies that govern them. AGLC inspectors visit gaming sites and perform random checks of activities to ensure that rules are being followed. If the rules are not being followed, the inspector prepares a report and informs the group. Depending on the severity of an infraction, disciplinary action by the Board of the AGLC may take place — ranging from warnings to suspension or cancellation of licences. The AGLC also monitors the gaming industry and charitable gaming licensees to help maintain financial integrity. Audits help ensure that gaming proceeds are used for approved purposes and that gaming operations and record-keeping processes comply with legislative and policy requirements.

Reporting Requirements

Financial reporting is required for every gaming licence including reporting how gaming proceeds are used. A separate financial report is required for each licence. Groups must account for the proceeds as well as interest, dividends and other income earned on the proceeds. The AGLC mails financial reports to each charity which the group must complete and return within 60 days from the date of mailing.

Gaming proceeds must be used within two years after the proceeds are obtained. Any extension of this period must be approved in advance by the AGLC. If a charity wants to use the proceeds for purposes other than those in its original application, the charity is required to obtain the approval of the AGLC before it spends the proceeds for the new purposes. This ensures the proposed new use of funds is in accordance with the Criminal Code (Canada) and reflects a use that is charitable or religious in nature.

If gaming proceeds are used for unapproved purposes, the AGLC will investigate and may require the funds be returned to gaming accounts. More information about financial reporting is available on the AGLC website at aglc.ca.

Online Information

The AGLC provides a variety of licensing services to groups online through a web account. Applying for a web account is easy and, once approved, groups are sent a User ID and password via email. An Internet Account Request Form (Form 5536) is available on the AGLC website at aglc.ca. Once registered for a web account, groups can do the following online:

- View their gaming licence(s);
- View their consolidated bank account information:
- View their current registration contact list;
- View their current "Use of Proceeds" information;
- Register for GAIN sessions;
- Print a copy of your created financial reports; and
- Submit their financial report (for raffles under \$10,000).

Eligible charitable and religious organizations can also now apply for raffle licences under \$10,000 online using their AGLC internet account, or through Alberta Registry Agents. The online option is provided at no cost.

Social Responsibility

The AGLC is committed to ensuring the gaming industry in Alberta is operated in a socially responsible manner. By providing information and resources to those people who choose to gamble, the AGLC ensures they have the information they need to make informed decisions which supports the development of healthy and sustainable gambling environments.

We work collaboratively with industry, government and stakeholders to provide information and support to charitable gaming staff, groups and patrons. The AGLC has Responsible Gambling Information Centers in gaming facilities across Alberta that offer responsible gambling information and support to gaming staff and patrons.

The AGLC also offers responsible gambling training programs such as: Deal Us In for Casino and Racing Entertainment Centre (REC) staff and A Good Call for staff in licensed bingo facilities. Information on all of the AGLC's responsible gambling programs that help prevent and reduce gambling-related harm are available on the AGLC website at aglc.ca.

Eligibility

What Groups are Eligible?

The Criminal Code (Canada) requires that groups participating in charitable gaming are charitable or religious in nature and that the proceeds be directed to charitable or religious purposes.

The province's Gaming and Liquor Act, Gaming and Liquor Regulation, and its gaming policies establish the standards for conducting gaming activities; this includes which groups may be eligible for gaming licences and how they may use the gaming proceeds. There are three key components the AGLC considers when assessing a group's eligibility for gaming licensing:

- STRUCTURE Is it broad-based and democratic?
- PROGRAM DELIVERY How long have programs or services been offered? How do the group's programs or services benefit the community?
- USE OF PROCEEDS How will the money be spent? Only non-profit groups are eligible for charitable gaming licences.

In addition, eligible groups must:

- Have a broad-based volunteer membership;
- Have an executive democratically chosen from its membership;
- Have programs which benefit a large segment of the community, not the individual members' self interest:
- Have members who are responsible for establishing, maintaining control of and delivering the group's programs; and
- Be incorporated (except for raffles with a total ticket value of \$10,000 or less).

For casino event applicants, an active record of program delivery for the previous 24 months is required. For bingo applicants and applicants for a raffle with a total ticket value of more than \$100,000, an active record of program delivery for the previous 12 months is required. The record of program delivery requirement is to ensure eligible groups have pre-existing support in the community and do not rely solely on gaming funds for program delivery.

Gaming proceeds are intended to supplement the charitable activities of eligible groups rather than serve as a primary source of funding. For a summary of the different eligible group types, please see the Eligible Groups Summary beginning on page 10.

Eligible Groups Summary

There is a wide variety of different types of groups that are eligible to participate in charitable gaming.

Agricultural Fair or Exhibition	Groups registered under the Alberta Societies Act or Agricultural Societies Act that conduct annual fairs, exhibitions, rodeo or chuck wagon events.
Aid of the Distressed	Groups with identified specific issues of social concern that actively work to address these issues by providing a social service and/or educational program. Examples include facilities that house victims of violence and food banks.
Arts	Non-profit groups that actively deliver an arts program or activity to the public in the visual arts, the literary arts, the media arts and the performing arts. Included are marching, school and youth bands, and related groups such as parent associations and booster clubs.
Associations of Employees, Occupations or Professions	A group of employees or groups founded upon a common occupation or profession with membership open to the general public. The group's primary purpose is to provide charitable programs or services that benefit the community. Groups formed by employees or upon a common occupation or profession, structured principally for self-help, personal benefit or the welfare of their membership are ineligible.
Chamber of Commerce/Board of Trade	Chamber of Commerce or Board of Trade groups in municipalities where a service club or community league or association does not exist. The chamber or board serves the purpose of operating community programs or services.
Children's Groups	Groups that deal with children and have identified specific issues of social concern and actively address these issues, such as day care facilities. Commercial enterprises are ineligible.
Community Leagues/ Associations	Groups incorporated as community leagues/associations or groups that provide the same types of functions as community leagues/ associations.
Education	Volunteer educational groups within or affiliated with schools or educational institutions that enhance the educational opportunities of students.
Ethno-Cultural	Groups identifying themselves with a specific ethnic or cultural origin that preserve or enhance their heritage, traditions, and cultures by offering educational programs or cultural activities to the community.
Fundraising	Groups such as: (a) foundations and "friends of" groups incorporated to aid and support the charitable work of hospitals, schools and libraries (that is, they aid and support establishments or institutions which are ineligible for licensing due to statutory or policy limitations); and (b) community service groups (nationally chartered service clubs, fraternal groups, veteran's groups, and the United Way) that operate to support community projects, organizations and assist needy individuals.
Governance (Arm's Length)	Groups that deliver programs for community service or public benefit and show a clear separation in funding and governance from publicly-funded programs. Examples include youth, family and community service associations.
Historical Resources	Groups engaged in activities that provide the general public with access to historical resources, such as museums and historical book committees.

Hobby/ Social	Groups whose programs provide education and information programs to members of the public. Examples include quilting associations and orienteering clubs. Groups primarily established to serve or further the self interest of its members through pursuit of leisure time activities based upon hobby, recreational, or social activities are ineligible
Liaison	Groups that provide public education or counselling programs, liaise with government, and present a balance of the range of views on particular issues of public concern. Examples include groups that represent specific cultures or environmental concerns.
Medical/Health Aid and Relief	Groups whose primary purpose is to assist those afflicted with a specific physical or mental disorder. Includes groups that support medical research, health care facilities or support groups for those who are handicapped. Hospitals, health centres and for-profit medical facilities are ineligible.
Nature Conservation	Groups at the community or regional level that promote nature conservation through educational programs or the operation of public facilities.
Non-Profit	A non-profit group ineligible for a gaming licence as a charity or religious group may be eligible for a licence to conduct a small raffle with a total ticket value of \$5,000 or less.
Promotional	A group that provides a charitable or religious program or service which results in a community benefit, and engages in promotional activities to increase public awareness and participation in its programs or services.
Related Groups	Branches, subsidiaries, auxiliaries, or groups similarly affiliated with a charity are considered related to a charity. Either the principal or affiliated group may be licensed for a bingo or casino event at a time.
Religious	Religious groups such as churches, parishes, congregations, and lay groups involved in furthering religious principles or objectives.
Senior Citizens	Groups that provide programs and services to assist seniors in the community.
Sports	Sports groups at the community or regional level that promote a charitable objective through the delivery of a structured and developmental amateur sports program to the public. The sports program may be based on individual or team play. Adult sports groups that meet various criteria, including support of a youth component of the sport, may be eligible.
Umbrella Groups	A group that provides support to other charitable groups and is responsible for direct active delivery of charitable or religious programs to the community. Includes umbrella groups with joint responsibility with charitable groups for the direct delivery of programs or services to the general public, and contributes resources needed to deliver these programs and services, for example, governing bodies of eligible amateur sports leagues
Veteran, Service and Fraternal	Groups established based on a national charter and whose general objectives relate to activities that provide community benefit. The auxiliaries of such groups may also be eligible for licensing. For example: legions, fraternal orders, etc.
Youth	Groups that provide youth development programs and services in the community, such as the teaching of leadership, citizenship and community development skills.

Proceeds by Licence Category

(\$ millions) Categories of Charitable Groups	Proceed earned i 2012-1	n (Proceeds earned in 2011-12	Proceeds earned in 2010–11
HOST FIRST NATIONS LICENSED CHARITIES Proceeds earned by Host First Nations Licensed Charities at First Nations Casino events. Used to support First Nations charitable objectives and purposes to help improve economic and social conditions within First Nations communities	\$ 62	2 \$	57	\$ 55
SPORTS GROUPS Competitive amateur sports such as minor hockey and swimming	49	9	48	46
EDUCATION GROUPS Purchase of special learning or athletic equipment	28	3	29	24
FUNDRAISING GROUPS Groups such as foundations and 'friends' of groups formed to support charitable work	2	5	23	14
VETERANS, SERVICE & FRATERNAL GROUPS Veteran, fraternal, service and other organizations established by a statute or international/national charter	2	1	22	25
ARTS GROUPS Performing, visual and literary arts, including art galleries, dance, choral, theatre, marching and school bands	2	1	19	19
MEMBER GROUPS OF BINGO ASSOCIATIONS/SOCIETIES Licences for pull tickets sold in licensed bingo facilities are issued in the name of the bingo association or bingo society. The proceeds are pooled monthly among the member groups of the bingo association/society who are required to use their proceeds on charitable and religious purposes	20	0	17	14
AID OF THE DISTRESSED Groups addressing specific social issues by providing a social service or education program	19	9	16	15
COMMUNITY LEAGUES/ASSOCIATIONS Groups incorporated as community leagues or associations	18	8	17	17
ETHNO-CULTURAL GROUPS Offering educational or cultural programs/ activities to preserve or enhance heritage, traditions and culture	12	2	15	13
MEDICAL/HEALTH AID & RELIEF GROUPS Groups helping those with a specific physical or mental disorder	1	1	10	11
SENIOR CITIZENS GROUPS Organizations with majority membership of 60 years of age and older	8	8	5	6
AGRICULTURAL FAIR OR EXHIBITION Annual fairs, exhibitions, rodeo or chuckwagon events registered under the Alberta Societies Act or Agricultural Societies Act	(3	8	8
CHILDREN'S GROUPS Groups addressing specific issues of social concern related to children	(3	6	6
YOUTH GROUPS Organizations providing programming for young people	;	5	4	5
NATURE CONSERVATION Promoting nature conservation through educational programs or the operation of public facilities	ţ	5	4	4
RELIGIOUS GROUPS Churches, parishes, temples, synagogues, and auxiliary groups supporting religious activities	4	4	4	5
HISTORICAL RESOURCES GROUPS Activities that provide the public with access to historical resources	4	4	4	4
ASSOCIATIONS OF EMPLOYEES/OCCUPATIONS/PROFESSIONS Groups with a primary purpose to provide charitable programs or services that benefit the community	;	3	3	6
HOBBY/SOCIAL GROUPS Education and information programs for members of the public	;	3	3	3

Host First Nations Licensed Charities Sports Groups 15% Fundraising Groups 8% **Education Groups** 8% Member Groups of Bingo Associations/Societies 6% Arts Groups 6% Aid of the Distressed 6% Veterans, Service & Fraternal Groups 6% Community Leagues/Associations 5% Ethno-Cultural Groups Medical/Health Aid & Relief Groups 3% Senior Citizens Groups 2% Youth Groups 2% Nature Conservation 2% 2% Agricultural Fair or Exhibition Children's Groups 2% Associations of Employees/Occupations/Professions 1%

2012–13 Proceeds by Licence Category

Obtaining a Licence

To participate in charitable gaming activities, groups that meet the eligibility requirements must first apply for a charitable gaming licence. Charitable gaming licence forms are available on the AGLC website at aglc.ca. Licence forms can also be obtained by calling the AGLC toll-free at 1-800-272-8876 or 780-310-0000.

1%

1%

Religious Groups

Historical Resource Groups

Hobby/Social Groups

A separate application is required for each licence type (bingo, casino, raffle or pull ticket) and supporting documents must be attached. Once complete, forms can be faxed to the AGLC at 780-447-8912 or mailed to:

Alberta Gaming and Liquor Commission Compliance and Social Responsibility Division 50 Corriveau Avenue St. Albert, Alberta T8N 3T5

Once an application is received, the information is reviewed to determine if the group is eligible for a charitable gaming licence. The eligibility of all applicants is based on the eligibility criteria for organizational structure, program delivery and use of gaming proceeds as outlined in the Charitable Gaming Policies Handbook, which is available on our website at aglc.ca.

Groups are encouraged to ensure their application provides as much detail as possible and that the application is complete. If eligibility cannot be determined by a review of the information provided in the submitted application, additional information may be requested and an AGLC representative may meet with your group or conduct other inquiries to complete a more detailed eligibility review.

The AGLC works to review and process all applications for gaming licences within 12 weeks of receipt of a complete application. Processing applications and determining eligibility may take longer if the submitted application information is incomplete or a more detailed review is required to determine eligibility. Once a group obtains a gaming licence and becomes a charitable gaming licensee, it receives an information package from the AGLC that includes information on conducting events in accordance with the terms and conditions.

Information for Charitable Groups

The AGLC offers information sessions for groups seeking information on charitable gaming in Alberta. Gaming Information for Charitable Groups (GAIN) sessions are free information seminars that provide volunteers of charitable and religious groups with the opportunity find out about charitable gaming activities and ask questions. GAIN continues to be very well received and in 2012-13 program facilitators provided 189 sessions in 52 communities to over 2,282 participants.

GAIN information sessions cover:

What you need to know before a gaming event:

- Legislative and regulatory requirements of charitable gaming in Alberta;
- Eligibility for gaming licences;
- The licensing application process;
- Eligible use of proceeds; and
- Requirements to hold a charitable gaming event.

What you need to know during a gaming event:

 ■ Conduct of a gaming event – Bingo, Casino, Pull Ticket, and Raffle.

What you need to know after a gaming event:

• Financial reporting requirements.

GAIN sessions are offered for the following four topics:

- Use of gaming proceeds sessions;
- Combined charitable gaming licensing and use of proceeds sessions;
- Casino sessions; and
- Special sessions, (e.g., conference and convention presentations), available upon request.

For information about the GAIN program, phone 780-447-7499 or 1-866-307-7499 or visit the AGLC's website at aglc.ca.

Uses of Proceeds

Proceeds raised from charitable gaming must be used for approved charitable or religious purposes. Part of the proceeds may be used to pay for prizes and other expenses related to operating the event. The remainder of the gaming proceeds must be used for the charitable or religious purposes stated in the charitable group's licence application.

To change the use of proceeds, groups are required to submit a written request to the AGLC in advance, and if approved, the group's licence will be updated accordingly. Once a group has held its event, the gaming proceeds must be deposited into a separate gaming account. With prior approval from the AGLC, groups may consolidate all gaming proceeds into a single account if it conducts more than one type of event (e.g., bingo and casino). A group has two years to use gaming proceeds from the time it receives the funds. If a group requires an extension of the two year period, a request for extension must be submitted to the AGLC along with a supporting business plan. The business plan must include:

- A written explanation as to why the proceeds have accumulated beyond 24 months;
- Any other sources of revenue associated with the planned project or event;
- A list of expenditures associated with the planned project or event; and
- Timelines for the anticipated disbursement of the accumulated proceeds.

Bingo licensees that operate at halls with electronic bingo also receive a portion of the proceeds from electronic bingo and Keno through Alberta Lottery Fund payments. Gaming proceeds also include interest, dividends or other income earned.

Starting on the next page is a list of allowable uses of gaming proceeds. For more information, please check the Charitable Gaming Policies Handbook or Host First Nations Charitable Casino Policies Handbook on the AGLC website at aglc.ca or contact the Compliance and Social Responsibility Division of the AGLC (contact numbers are listed on page 41).

Allowable Uses of Proceeds Summary

The following table is provided as a high level overview of the types of allowable uses of proceeds and is not intended to provide all ineligible uses of proceeds. For additional information on specific allowable uses of proceeds, please check the Charitable Gaming Policies Handbook on the AGLC website at aglc. ca or contact the Compliance and Social Responsibility Division of the AGLC (contact numbers are listed on page 41).

Accounting Fees/ Gaming Financial Reports	Licensed groups may use gaming proceeds to hire a professional accountant (CA, CGA, CMA) to prepare gaming financial reports (includes all bingo, casino, pull ticket, raffle, consolidated, supplementary, assistance fund and building account financial reports). Licensed groups may not use gaming proceeds for the preparation of any other financial reports.
Administrative Costs	Administrative costs that are necessary to the delivery of a charitable or religious program or service are eligible uses of gaming proceeds. Approved administrative expenditures shall normally be limited to a maximum cumulative total of 10 per cent of gaming proceeds earned the previous calendar year.
	Ineligible expenses include food and beverages unless they are part of the charitable program and services, salaries, wages or honorariums for the performance of administrative duties and legal fees.
Assistance Fund	A fund may be established and administered by governing bodies of veterans and service groups to help member groups in financial difficulty.
Bursaries and Scholarships	Gaming proceeds may be donated to a legally established charitable trust fund for the purpose of supporting educational bursaries or scholarships.
Debt Retirement	Gaming proceeds may be used to pay debt incurred in the delivery of a group's approved charitable or religious programs or services. Debt must be incurred as a result of mortgage payments for a public facility or inadvertent expenditures (e.g., emergency repairs to a public facility). Gaming proceeds may not be used to pay any debt incurred from the operation of non-charitable or non-religious activities or for the payment of proceeds from one licence to cover losses from another licence unless specifically approved in advance by the AGLC.
Donations within Alberta (\$5,000 or less)	Gaming proceeds may be donated to, or used in support of, charitable or religious groups within Alberta that actively deliver a program or service which provides a community benefit. The donor group must record all donations and the purpose of each donation on its gaming financial report.
Donations within Alberta (in excess of \$5,000)	Gaming proceeds may be donated to, or used in support of, charitable or religious groups within Alberta that actively deliver a program or service which provides a community benefit. Prior approval of the AGLC is required and details of the donations, a statutory declaration and recipient agreement must be provided to the AGLC.

of Alberta but within Canada

Donations outside Gaming proceeds may be donated to, or used in support of, charitable or religious groups outside of Alberta that actively deliver a program or service which provides a community benefit. These must be in support of disaster/emergency relief, nationally recognized charitable programs that benefit Albertans or medical and educational research programs that may potentially benefit all Canadians. The donation is limited to a maximum cumulative total of 75 per cent of gaming proceeds earned in the previous calendar year for traditional charities and to a maximum cumulative total of \$100,000 or five per cent of proceeds earned in the previous calendar year (whichever is less) for First Nations charities. The maximum donation amount for First Nations charities may be increased with prior AGLC approval. Licensed groups may not make donations to support projects that would not be approved uses of proceeds within Alberta.

of Canada

Donations outside These donations can only be used for international disaster/ emergency relief and projects in countries the AGLC considers as developing or underdeveloped and countries appearing on the Canadian International Development Agency (CIDA) list of countries or territories eligible for Canadian official development assistance. Other requirements or limitations may also apply. The donation is limited to a maximum cumulative total of 50 per cent of gaming proceeds earned in the previous year for traditional charities and \$50,000 or 2.5 per cent (whichever is less) for First Nations charities. The maximum donation amount for First Nations charities may be increased with prior AGLC approval. Licensed groups may not make donations to support projects that would not be approved uses of proceeds within Alberta.

Education

Gaming proceeds may be used for the costs of specific educational program(s) or support. This includes a specific educational experience for students which is not principally recreational or social and would otherwise be unavailable, as well as educational equipment and supplies (e.g., audio visual equipment, athletic equipment and musical instruments). Operational or capital budgets of educational institutions or schools, such as employee salaries, wages, building additions and renovations are ineligible.

Emergency Funds

Gaming proceeds may be used to provide relief for individuals or families in personal distress or who are victims of physical disaster. This may include equipment and supplies or the training of volunteers during emergency situations.

Endowment **Funds**

Gaming proceeds may be used to establish and/or donate to an endowment fund, for supporting approved charitable or religious purposes. Endowment fund contributions are limited to a maximum cumulative total of 50 per cent of the gaming proceeds earned in the previous year. An endowment fund is defined in AGLC policy as a fund where the principal is not normally disbursed and only the investment income, or a portion thereof, is expended.

Gaming proceeds may be used to purchase or rent equipment if the equipment is essential to the delivery of the organization's charitable programs or services. Ownership of the items purchased must remain with the licensed group. Items of a personal, social, or promotional nature, equipment or supplies intended to produce income and vehicles used for personal or administrative purposes may not be purchased.
For groups that provide a public facility, gaming proceeds may be used for the capital, leasehold, rental and operating costs of the facility. This includes: fixtures and furnishings, mortgage, lease or rental payments, utilities, insurance (fire and liability), property taxes, janitorial costs and supplies, repairs and maintenance, and renovations. Licensed groups may not use gaming proceeds for the purchase, maintenance or repair of equipment, furniture or for a facility used for income producing operations or any other activity which appears to be of a commercial nature.
For groups providing a facility with public access and areas for exclusive use of members and guests, up to 50 per cent of gaming proceeds may be used for the cost of the facility, which includes: fixtures and furnishings, mortgage, lease or rental payments, utilities, insurance (fire and liability), property taxes, janitorial costs and supplies, repairs and maintenance, and renovations. The remaining 50 per cent must be applied to other approved uses. Licensed groups may not use gaming proceeds for the purchase, maintenance or repair of equipment, furniture or for a facility used for income producing operations or any other activity which appears to be of a commercial nature.
Gaming proceeds may be used for fees for referees, umpires, adjudicators or other positions responsible for officiating or judging a competition (also see 'Sports' in this section).
Gaming proceeds may be used for promotional activities designed to increase public awareness and participation in charitable or religious programs. This includes advertising in newspapers, radio, television, posters, signs, pamphlets, letters and internet web pages. Advertising to attract new members, except for yearly membership drives of community and service clubs and promotional activities that benefit a commercial activity are ineligible.
Gaming proceeds may be used for registration fees/affiliation fees when related to a charitable or religious group's specific objective.
Gaming proceeds may be used for rent of a facility for ice rental, sports fields and stages for performing arts groups (also see 'Sports' and 'Facility' in this section).
Gaming proceeds may be used for the design, printing, postage, and purchasing costs of resource materials, books, manuals and videos (also see 'Administrative Costs,' 'Education' and 'Promotional Activities' in this section).
Gaming proceeds may be used to pay for approved expenditures related to the special needs of senior citizens. Senior citizens are defined in AGLC policy as those 60 years of age or older.

Special Program Support Sports

Gaming proceeds may be used for unique programs pertaining to the organization's program delivery.

Gaming proceeds may be used to support eligible sports groups, such as rental fees of a facility or a venue for the group's sporting events. Gaming proceeds may be approved to purchase uniforms and equipment as long as these are required for the participation in the sport (see also 'Uniforms/ Costumes' and 'Equipment' in this section). Groups may also use gaming proceeds to pay for the reasonable costs of certifying officials and judges in their sport, including training and education costs. Gaming proceeds may be used to pay for awards such as trophies, plagues and ribbons. Adult sports groups with a youth component must use at least 50 per cent of their gaming proceeds on their youth programs. Gaming proceeds may not be used to purchase uniforms or equipment for personal use or where the group does not own the uniforms or equipment, awards for volunteer appreciation, and providing cash or merchandise prizes or any other prize of value. Adult sports groups who provide programs for adults only are not eligible.

Travel within Alberta

Gaming proceeds can be used to pay travel expenses to conferences, seminars, workshops, clinics, meetings and conventions that are directly related to the group's charitable programs or services. Gaming proceeds can also be used for travel that enriches an educational institution or school's curriculum. Groups involved in activities such as music, dance and drama may use gaming proceeds for travel if the group is participating in a recognized and organized event, such as a competition or festival. Individuals and teams involved in structured and developmental amateur sports may be approved to use gaming proceeds to travel to organized, structured and sanctioned events. Licensed groups may not use gaming proceeds to pay for social or recreational travel or travel of an administrative nature.

Travel outside Alberta

Gaming proceeds may be used for travel required for a group to deliver its programs outside Alberta as either a normal part of the group's activities, or an earned opportunity to go to a higher level of activity. Travel itineraries must be submitted for approval prior to the event. For travel outside of Canada, travel where a similar activity exists in Canada is not eligible.

Uniforms/ Costumes

Gaming proceeds may be used to purchase or rent uniforms or costumes if they are essential to the delivery of the organization's charitable programs or services. Ownership of the items purchased must remain with the licensed group. Items of a personal, social or promotional nature may not be purchased.

Vehicle Purchase / Repairs/Operation

Gaming proceeds may be used to purchase or rent vehicles if these are essential to the delivery of the organization's charitable programs or services. The vehicles must be registered and insured in the name of the licensed group. Gaming proceeds may also be used for registration, insurance, repairs and operation. Licensed groups may not use gaming proceeds to pay for vehicle use for the administrative activities of the group or the personal use of any members.

Volunteer Conferences/ Seminars/ Training	Gaming proceeds may be used for events that are primarily organized for educational purposes related to a specific charitable program or service supported by the group or delivered in the community (also see 'Education', 'Travel', and 'Sports' in this section). The payment or reimbursement of wages while attending a conference and conferences, seminars and training that are primarily organized for administrative purposes is not eligible.
Volunteer Expenses	Gaming proceeds may be used to reimburse volunteers for approved expenses incurred while working a gaming event. Eligible volunteer expenses could include transportation costs to and from the gaming event via taxi or bus; or babysitting costs incurred by volunteers while working gaming events.
	Gaming proceeds may not be used to pay for meals and refreshments following the gaming event and the payment of cash to volunteers and cash vouchers redeemable for cash, goods, or services as payment for volunteering at a gaming event.
Wages, Salaries, Fees for Service and Honorariums	Gaming proceeds may be used to pay salaries, wages, fees for service or honorariums only if the duties performed are essential to the group's program delivery, the duties are performed by a person with specialized qualifications and the duties cannot be reasonably performed by a volunteer. Gaming proceeds may not be used to pay for administrative duties (with the exception of disabled groups who cannot perform the administrative duties due to the nature of the disability).

Uses of Proceeds by Charitable Groups

The proceeds from charitable gaming help support thousands of programs and services provided by charities to their communities. These proceeds are earned by groups that conduct gaming activities.

The following table summarizes how charitable and religious groups used the proceeds from gaming activities between 2009-10 and 2011-12. As charities have two years to use the funds they earned from gaming events, the proceeds reported in the table below will not equal the proceeds received by charities in those years.

Since charities report on their use of proceeds on an ongoing basis, complete data for 2012-13 is not yet available. Data for 2012-13 will be reported in the 2013-14 Charitable Gaming in Review report. Data for First Nations use of proceeds from casino events appears on page 24 of this report, and is not included in the information below.

Uses of Charitable Gaming Proceeds by Charitable Groups Summary

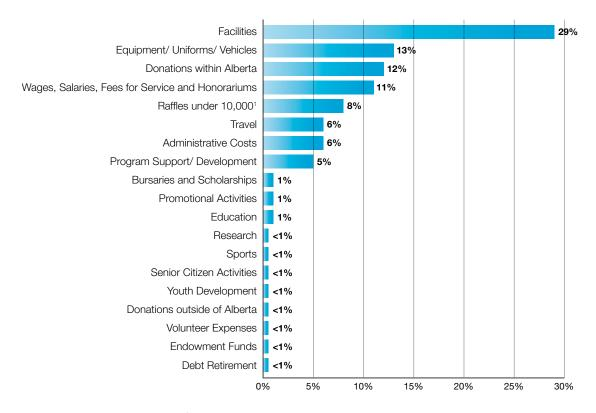
(\$ thousands)	2011–12	2010–11	2009–10
Facilities	\$ 83,986 \$	77,874 \$	68,368
Equipment/ Uniforms/ Vehicles	42,908	29,114	26,785
Donations within Alberta	37,700	35,818	29,656
Wages, Salaries, Fees for Service and Honorariums	32,062	30,629	27,317
Raffles under 10,0001	21,474	15,270	12,684
Administrative Costs	17,720	17,796	15,757
Travel	16,154	14,599	13,588
Program Support/ Development	13,437	13,343	16,229
Education	3,641	6,603	11,678
Promotional Activities	3,431	3,899	3,659
Bursaries and Scholarships	2,992	2,480	2,514
Research	2,555	7,008	4,421
Senior Citizen Activities	2,021	1,818	1,423
Sports	1,991	4,026	4,128
Youth Development	1,772	1,783	1,774
Donations outside of Alberta	1,112	1,181	942
Volunteer Expenses	1,014	1,373	1,709
Endowment Funds ²	912	293	989
Debt Retirement	68	122	162
Total	\$ 286,950 \$	265,029 \$	243,783

¹ Raffle licensees with gross sales under \$10,000 are required to use their proceeds on charitable and religious purposes, however, the data required to report historical information by use of proceeds is not available for this group.

² In 2006-07, the AGLC amended the Charitable Gaming Policies Handbook to permit gaming proceeds to be used to establish or donate to endowment funds.

Percent Use of Proceeds for 2011–12

This chart represents the use of proceeds by charities for the 2011-12 year as charities report their use of proceeds on an ongoing basis and complete data for 2012-13 is not yet available. 2012-13 use of proceeds data will be reported in the 2013-14 Charitable Gaming in Review report.



¹ Raffle licensees with gross sales under \$10,000 are required to use their proceeds on charitable and religious purposes, however, the data required to report historical information by use of proceeds is not available for this group.

First Nations Eligibility and **Uses of Proceeds**

Allowable uses of proceeds for both traditional charities and First Nations charities are similar; however, they may be categorized differently between the two. For example, while there are separate categories for Equipment, Uniforms/ Costumes and Vehicle Purchase/Repairs/ Operation for traditional charities, there is only one category for Equipment, Uniforms, First Nations Regalia and Vehicles for First Nations charities. Even though they are categorized differently, the intent behind the policies is the same. In addition, the Host First Nations Charitable Casino Policies Handbook allows for uses of proceeds that address the specific needs of Alberta's Host First Nations. For example, additional uses include proceeds for Housing and Infrastructure or costs incurred by Elders while performing charitable or religious activities. Eligible Elders' costs include: honorariums, fees or gifts, ceremonial tobacco, direct-route travel to various events, meals while attending events, accommodation fees while attending events, and training costs of new elders. For complete details on allowable uses of proceeds please see page 16 of this report.

Uses of First Nations Casino Proceeds

The Host First Nations (HFN) licensed charity conducts the casino events and the HFN charity and sub-charities receive proceeds from these events. These proceeds help support many programs and services provided to the First Nations Communities. The following table summarizes how Host First Nations licensed charities and sub-charities used the proceeds from casino events between 2008-09 and 2011-12. As Host First Nations licensed charities and sub-charities have two years to use the funds they earned from casino events, the proceeds reported in the table below will not equal the proceeds received by Host First Nations licensed charities in those years.

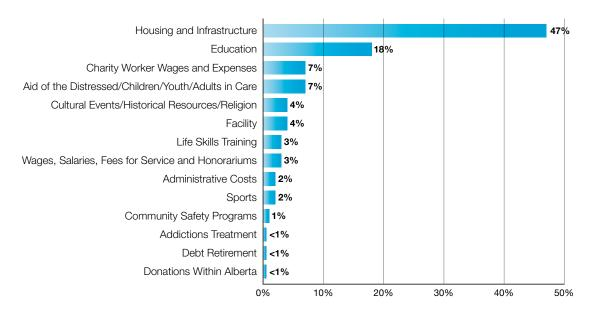
Since Host First Nations licensed charities report on their use of proceeds on an ongoing basis, complete data for 2012-13 is not yet available. Data for 2012-13 will be reported in the 2013-14 Charitable Gaming in Review report. Data for the use of proceeds by all other charities appears on page 21 of this report.

Uses of First Nations Casino Proceeds Summary

(\$ thousands)	2011–12	2010–11	2009–10
Housing and Infrastructure	\$ 28,074 \$	21,135 \$	21,539
Education	10,814	6,882	8,579
Charity Worker Wages and Expenses	4,303	3,937	3,867
Aid of the Distressed/Children/Youth/Adults in Care	4,091	2,663	2,453
Cultural Events/Historical Resources/Religion	2,630	3,229	3,128
Facility	2,569	3,425	1,896
Life Skills Training	1,672	1,824	3,111
Wages, Salaries, Fees for Service and Honorariums	1,562	1,503	1,686
Administrative Costs	1,317	1,404	1,756
Sports	1,222	1,068	847
Community Safety Programs	665	692	524
Addictions Treatment	451	454	423
Debt Retirement	261	-	959
Donations Within Alberta	7	44	5
Elders	-	22	270
Total	\$ 59,638 \$	48,282 \$	51,043

First Nations Percent Use of Proceeds for 2011–12

This chart represents the use of proceeds by First Nations charities for the 2011-12 year as charities report their use of proceeds on an ongoing basis and complete data for 2012-13 is not yet available. 2012-13 use of proceeds data will be reported in the 2013-14 Charitable Gaming in Review report.



Gaming Licences in Effect and **Associated Proceeds**

Licences in Effect and Sales

A summary of the number of licences in effect to hold events and the proceeds to charities from charitable gaming activities is:

2012-131

(\$ thousands)	Charity Licences ²	Total Gross	Prizes/ Winnings	% of Gross	Expenses	% of Gross	Electronic Gaming Proceeds ³	Keno Proceeds ⁴	Proceeds to Charity
Bingos	1,246	\$ 119,496	\$ 77,624	65.0	\$ 37,729	31.6	\$ 8,046	\$ 327	\$ 12,516
Casinos	3,430	1,053,733	853,086	81.0	130,052	12.3	176,534	27	247,156
Pull Tickets	375	85,867	59,862	69.7	6,079	7.1			19,926
Raffles	9,938	143,840	60,894	42.3	32,630	22.7			50,316
Total	14,989	\$ 1,402,936	\$ 1,051,466	74.9	\$ 206,490	14.7	\$ 184,580	\$ 354	\$ 329,914

2011-121

	Charity		Prizes/	% of		% of	Electronic Gaming	Keno	Proceeds
(\$ thousands)	Licences ²	Total Gross	Winnings	Gross	Expenses	Gross	Proceeds ³	Proceeds⁴	to Charity
Bingos	1,382	\$ 123,949 \$	80,791	65.2	\$ 40,441	32.6	\$ 8,069	\$ 307	\$ 11,093
Casinos	3,470	1,001,405	814,307	81.3	121,782	12.2	173,763	28	239,107
Pull Tickets	417	83,351	58,028	69.6	5,915	7.1	-	-	19,408
Raffles	8,217	139,013	61,024	43.9	34,025	24.5			43,964
Total	13,486	\$ 1,347,718 \$	1,014,150	75.2	\$ 202,163	15.0	\$ 181,832	\$ 335	\$ 313,572

2010-11¹

(\$ thousands)	Charity Licences ²	Total Gross	Prizes/ Winnings	% of Gross	Expenses	% of Gross	Gaming Proceeds ³	Keno Proceeds ⁴	Proceeds to Charity
Bingos	1,400	\$ 128,104 \$	84,188	65.7	\$ 40,216	31.4	\$ 7,594	\$ 343	\$ 11,637
Casinos	3,446	971,780	785,313	80.8	119,222	12.3	163,306	21	230,572
Pull Tickets	422	76,353	53,015	69.4	5,433	7.1			17,905
Raffles	6,633	131,668	60,139	45.7	32,102	24.4			39,427
Total	11,901	\$ 1,307,905 \$	982,655	75.1	\$ 196,973	15.1	\$ 170,900	\$ 364	\$ 299,541

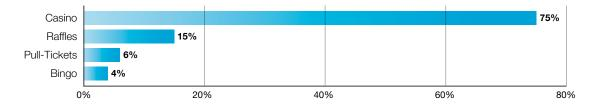
¹ For information on the data contained in charitable gaming revenue and to charities, please see page 6.

² Bingo and pull ticket licences are generally in effect for two years. Licences for casinos and raffles are generally for a single event.

³ Electronic proceeds represent commissions paid to charities and proceeds from electronic bingo distributed through the Alberta Lottery Fund.

⁴ Keno proceeds include commissions to charities and proceeds distributed through the Alberta Lottery Fund.

2012–13 Proceeds by Gaming Stream



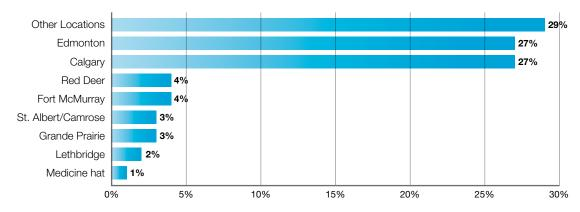
Proceeds by Major Centre

A summary of licences and events, as well as, net proceeds to charities, by major centre for 2012-13 is:

										2012-13 ¹	2011–12
(\$ thousands)	Charity Licences ²	Total Gross		Prizes/ Winnings	Е	xpenses	lectronic Gaming roceeds ³	Pı	Keno roceeds⁴	Proceeds to Charity	Proceeds to Charity
Calgary	2,916	\$ 470,008	\$	358,049	\$	69,263	\$ 46,756	\$	145	\$ 89,597	\$ 86,845
Edmonton	2,913	468,774		364,699		64,037	48,836		80	88,954	95,506
Fort McMurray	415	32,467		25,239		4,588	9,636		1	12,277	11,684
Grande Prairie	590	28,463		21,430		4,567	6,041		-	8,507	9,126
Lethbridge	447	21,090		15,281		4,262	5,762		16	7,325	7,333
Medicine Hat	439	15,855		10,991		3,072	4,044		-	5,836	5,709
Red Deer	700	41,994		30,153		9,276	10,425		29	13,019	12,281
St. Albert/Camrose	699	19,763		14,342		4,189	7,613		2	8,847	8,132
Other Locations ⁵	5,870	304,522		211,282		43,236	45,467		81	95,552	76,956
Total	14,989	\$ 1,402,936	\$ 1	1,051,466	\$:	206,490	\$ 184,580	\$	354	\$ 329,914	\$ 313,572

¹ For information on the data contained in charitable gaming revenue and to charities, please see page 6.

2012-13 Proceeds by Major Centre



² Bingo and pull ticket licences are generally in effect for two years. Licences for casinos and raffles are generally for a single event.

³ Electronic proceeds represent commissions paid to charities and proceeds from electronic bingo distributed through the Alberta Lottery Fund.

⁴ Keno proceeds include commissions to charities and proceeds distributed through the Alberta Lottery Fund. Includes traditional and First Nations gaming.

⁵ Includes traditional and First Nations gaming.

Bingo

Highlights

In 2012–13, 1,246 bingo events generated gross revenues of \$119.5 million across the province. Of this amount, \$77.6 million was returned to bingo players as prizes and \$37.7 million was spent by charities for event expenses, leaving net proceeds of \$4.2 million. Charities received an additional \$8.3 million from electronic bingo and Keno proceeds, for a combined total of \$12.5 million. Approximately 73 per cent of bingo proceeds in Alberta were generated in licensed bingo facilities (27 association bingo halls and one private operator bingo hall).

Overview

In Alberta, bingo may be conducted in an association, private operator or community bingo facility.

Association Bingo Facility (Class A Licence)

This category is for a facility licence to an association made up of member charities that are eligible for a bingo licence. The facility operates at least four days a week. The association coordinates bingos for its members. Licensed charities in bingo association halls may be approved to sell pull tickets or offer electronic bingo or Keno. Electronic bingo allows players to play their bingo game electronically. Keno is a provincial lottery ticket product with draws held every five minutes. Minors are not allowed in halls offering electronic bingo or Keno.

The licensed charities provide volunteers for key financial positions during the bingo, including bingo chairperson, paymaster, bonanza controller and special games controller. The following are usually paid positions at association halls: caller, hall advisor, cashier, hall manager, pull ticket manager and bookkeeper.

Bingo associations pool bingo and Keno proceeds monthly and allocate the proceeds among member charities according to the number of events per charity. Each association, through a pool agreement signed by all members, may decide to establish one pool for all events or separate pools for morning, afternoon, evening and late night events. Proceeds from pull ticket sales are pooled quarterly. There were 27 bingo association halls in the province as of March 31, 2013. Groups interested in joining a bingo association should contact the AGLC to be placed on a central registry waiting list for their region. Bingo associations seeking new members should contact the AGLC for names of interested charities.

Private Operator Bingo Facility (Class B Licence)

In a private operator bingo facility, the private operator, under contract with the charities of a bingo society, supplies the space and services that enable charities to conduct their licensed bingo events. In keeping with Alberta's charitable gaming model, bingo events held in a Class B facility must be conducted and managed by licensed charities. Like licensed charities in an association bingo hall, licensed charities conducting bingo events in a private operator hall may be approved to sell pull tickets or offer electronic bingo or Keno. Minors are not allowed in halls offering electronic bingo or Keno.

The licensed charities provide volunteers for key financial positions during the bingo, including bingo chairperson, paymaster, bonanza controller and special games controller. The following are usually paid positions of the Class B Operator: games manager, caller, cashier, hall manager, and pull ticket manager. Additionally, the licensed charity employs an Independent Hall Advisor to assist with the conduct of the bingo event.

Bingo societies pool bingo and Keno proceeds monthly and allocate the proceeds among member charities according to the number of events per charity. Each society, through a pool agreement signed by all members, must establish one pool for all events. There was one private operator bingo hall in the province as of March 31, 2013. Groups interested in joining a bingo society should contact the AGLC to be placed on a central registry waiting list for their region. Bingo societies seeking new members should contact the AGLC for names of interested charities.

Community Bingo Hall

This category includes bingos held three times per week or less at a small community hall, seniors' centre or church hall. Unlike association bingo, bingos conducted in a community hall are generally conducted by a single charity, so the charity receives all the proceeds from the event. Key positions filled by volunteers include bingo chairperson, bonanza and special games controller, and paymaster. Community bingo licensees may pay a caller and a cashier. There were 215 community bingo licensees in 2012-13.

Bingo Proceeds Summary

2012-13¹

(\$ thousands)	Charity Licences	Events	Total Gross	Prizes/ Winnings	% of Gross	Exp	oenses²	% of Gross	 ectronic oceeds ³	Keno eeds⁴	 roceeds Charity
Licensed Bingo I	Facilities										
Calgary	145	3,082	\$ 22,247	\$13,628	61.3	\$	9,182	41.3	\$ 2,589	\$ 136	\$ 2,162
Edmonton	282	4,847	33,724	21,809	64.7		11,560	34.3	3,121	74	3,550
All Other Locations	604	9,734	50,239	33,494	66.7		15,736	31.3	2,336	117	3,462
Total	1,031	17,663	\$106,210	\$68,931	64.9	\$ 3	36,478	34.3	\$ 8,046	\$ 327	\$ 9,174
Community Bing	o Faciliti	es									
Calgary	10	643	\$ 1,699	\$ 1,201	70.7	\$	176	10.4	\$ -	\$ -	\$ 322
Edmonton	3	215	1,609	917	57.0		241	15.0	-	-	451
All Other Locations	202	5,776	9,978	6,575	65.9		834	8.4	-	-	2,569
Total	215	6,634	\$ 13,286	\$ 8,693	65.4	\$	1,251	9.4	-	-	3,342
Total All Facilities	1,246	24,297	\$119,496	\$77,624	65.0	\$ 3	37,729	31.6	\$ 8,046	\$ 327	\$ 12,516

¹ Proceeds for 2012–13 include 2012–13 actual results from licensed bingo facilities and accrued results for community bingo licensees based on 2011–12. See page 6 for additional information.

2011-12¹

(\$ thousands)	Charity Licences	Events	Total Gross	Prizes/ Winnings	% of Gross	E	kpenses²	% of Gross	 ectronic oceeds ³	Pro	Keno oceeds ⁴	roceeds Charity
Licensed Bingo F	acilities											
Calgary	122	2,446	\$ 17,251	\$10,966	63.6	\$	7,519	43.6	\$ 1,843	\$	120	\$ 729
Edmonton	293	5,406	37,389	24,341	65.1		13,162	35.2	3,016		70	2,972
All Other Locations	686	10,028	55,049	35,759	65.0		18,706	34.0	3,210		117	3,911
Total	1,101	17,880	\$109,689	\$71,066	64.8	\$	39,387	35.9	\$ 8,069	\$	307	\$ 7,612
Community Binge	o Facilitie	es										
Calgary	17	853	\$ 2,451	\$ 1,769	72.2	\$	228	9.3	\$ -	\$	-	\$ 454
Edmonton	3	105	1,506	837	55.6		227	15.1	-		-	442
All Other Locations	261	5,775	10,303	7,119	69.1		599	5.8	-		-	2,585
Total	281	6,733	\$ 14,260	\$ 9,725	68.2	\$	1,054	7.4	\$ -	\$	-	\$ 3,481
Total All Facilities	1,382	24,613	\$123,949	\$80,791	65.2	\$	40,441	32.6	\$ 8,069	\$	307	\$ 11,093

¹ Proceeds for 2011–12 include 2011–12 actual results from licensed bingo facilities and accrued results for community bingo licensees based on 2010–11. See page 6 for additional information.

² The expenses figure includes net sales (sales less prizes) from electronic bingo. After program expenses are paid, these funds are returned to charities as indicated in the electronic proceeds and total proceeds columns.

³ Electronic proceeds include electronic bingo commissions to charities and proceeds distributed through the Alberta Lottery Fund from electronic bingo available at licensed bingo facilities only.

⁴ Keno proceeds include commissions to charities and proceeds distributed through the Alberta Lottery Fund. Keno is not available at community bingo facilities.

² The expenses figure includes net sales (sales less prizes) from electronic bingo. After program expenses are paid, these funds are returned to charities as indicated in the electronic proceeds and total proceeds columns.

³ Electronic proceeds include electronic bingo commissions to charities and proceeds distributed through the Alberta Lottery Fund from electronic bingo available at licensed bingo facilities only.

⁴ Keno proceeds include commissions to charities and proceeds distributed through the Alberta Lottery Fund. Keno is not available at community bingo facilities.

2010-111

(\$ thousands)	Charity Licences	Events	Total Gross	Prizes/ Winnings	% of Gross	Ex	penses ²	% of Gross	ectronic oceeds ³	Keno Proceeds	roceeds Charity
Licensed Bingo F	acilities										
Calgary	124	2,506	\$ 17,643	\$11,459	64.9	\$	7,281	41.3	\$ 1,755	\$ 152	\$ 810
Edmonton	302	5,389	37,575	24,648	65.6		12,881	34.3	2,797	74	2,917
All Other Locations	733	10,433	59,262	38,707	65.3		19,411	32.8	3,042	117	4,303
Total	1,159	18,328	\$114,480	\$74,814	65.4	\$	39,573	34.6	\$ 7,594	\$ 343	\$ 8,030
Community Bing	o Faciliti	es									
Calgary	14	843	\$ 2,282	\$ 1,675	73.4	\$	182	8.0	\$ -	\$ -	\$ 425
Edmonton	2	98	1,390	762	54.8		-8	-0.6	-	-	636
All Other Locations	225	6,091	9,952	6,937	69.7		469	4.7	-	-	2,546
Total	241	7,032	\$ 13,624	\$ 9,374	68.8	\$	643	4.7	\$ -	\$ -	\$ 3,607
Total All Facilities	1,400	25,360	\$128,104	\$84,188	65.7	\$	40,216	31.4	\$ 7,594	\$ 343	\$ 11,637

¹ Proceeds for 2010-11 include 2010-11 actual results from licensed bingo facilities and accrued results for community bingo licensees based on 2009–10 See page 6 for additional information.

² The expenses figure includes net sales (sales less prizes) from electronic bingo. After program expenses are paid, these funds are returned to charities as indicated in the electronic proceeds and total proceeds columns.

³ Electronic proceeds include electronic bingo commissions to charities and proceeds distributed through the Alberta Lottery Fund from electronic bingo available at licensed bingo facilities only.

⁴ Keno proceeds include commissions to charities and proceeds distributed through the Alberta Lottery Fund. Keno is not available at community bingo facilities.

Casinos

Highlights

In 2012–13, casino table games in Alberta generated gross revenues of \$862.6 million and returned \$703.6 million in prizes to players. Charities paid \$105.4 million in event expenses to casino facility operators, advisors, trustees and others for their services related to table games. Charities received \$53.6 million from casino table gaming. An additional \$131.5 million from slot machines and Keno was provided to charities, for a total of \$185.1 million.

Overview

In Alberta, casino gaming is conducted in traditional casinos and First Nations casinos and includes table games and slot machines. Casino facilities in Alberta are licensed by the AGLC. As of March 31, 2013, there were 24 permanent casino facilities consisting of 19 traditional casinos and five First Nations casinos.

Traditional Casinos

In traditional casinos, the casino operator provides the facility, gaming expertise and gaming materials (cards, tables, chips, etc.) for the event. Charities require a licence from the AGLC to conduct the casino event. Generally, a casino event hosted by a charity runs for two days.

The charity provides volunteers for key financial positions during the event and earns proceeds from the table games. The volunteer positions room supervisor, chip runner and count room staff (counter, sorters, amalgamator). The casino facility provides a casino games manager who is directly responsible to the charity's general manager. The casino games manager supervises the games area in the casino and ensures that activities follow the Casino Terms and Conditions & Operating Guidelines. Licensed charities also hire independent casino advisors to help them with their event. Net proceeds (sales less prizes and event expenses) from table games are pooled and distributed to the participating charities quarterly. Volunteers have no direct role in the operation of slot machines during the casino.

The *Criminal Code* (Canada) requires a provincial authority, i.e., the AGLC, to manage electronic gaming devices. Charities receive a 15 per cent commission on net sales from slot machines during their casino events. The facility

operator also earns a 15 per cent commission and the remaining 70 per cent is transferred to the Alberta Lottery Fund after AGLC's operating costs are deducted. Charities receive a five per cent commission on gross sales from Keno. The facility operator also earns a five per cent commission on gross sales from Keno and a two per cent commission on redemptions. The remainder is transferred to the Alberta Lottery Fund after AGLC operating costs and prize liabilities are deducted. For more information about the Alberta Lottery Fund, see albertalotteryfund.ca.

Charities are required to hold casino events in a facility within their designated region in the province. For example, only licensed charities in Edmonton and Calgary and charities that operate province-wide may hold casinos in those cities. A charity in a rural area may conduct events at the nearest regional casino facility. The only exception is the Century Casino in Calgary, which serves charities in nearby rural communities. All proceeds from charitable casino events, including slot machine net proceeds, are pooled quarterly by region and divided among the charities involved during the time period.

First Nations Casinos

The Host First Nations (HFN) is the casino facility operator and provides the facility, gaming expertise and gaming materials (cards, tables, chips, etc.) for the event. The HFN licensed charity also requires a licence from the AGLC to conduct the casino event. Generally, HFN licensed charities are issued a licence for 364 one-day casino events. The HFN and the HFN licensed charity are two separate and distinct organizations. Proceeds from First Nations casinos support charitable and religious purposes in the HFN community. HFN licensed charities may provide proceeds to sub-charities, if the sub-charity's proposed use of proceeds comply

with the policies set out in the Host First Nations Charitable Casino Policies Handbook.

The HFN licensed charity receives the net proceeds (sales less prizes and event expenses) from table games. Charity workers have no direct role in the operation of slot machines during the casino. The Criminal Code requires a provincial authority, i.e., the AGLC, to manage electronic gaming devices. The HFN licensed charity receives a 15 per cent commission on net sales from slot machines during its events. The HFN (casino facility operator) also earns a 15 per cent commission. The remaining 70 per cent is transferred to the Alberta Lottery Fund after the AGLC's operating costs are deducted. The HFN licensed charity receives a five per cent commission on gross sales from Keno. The HFN (casino facility operator) also earns a five per cent commission on gross sales from Keno and a two per cent commission on redemptions. The remainder is transferred to the Alberta Lottery Fund after AGLC operating costs and prize liabilities are deducted. For more information about the Alberta Lottery Fund, see albertalotteryfund.ca.

Casino Proceeds Summary

2012-13¹

(\$ thousands)	Charity Licences	Total Gross ¹	Prizes/ Winnings	% of Gross	Expenses	% of Gross	Electronic Gaming Proceeds ²	Keno Proceeds ²	Proceeds to Charity
Traditional Casino	os								
Calgary	1,081	\$ 386,689	\$ 312,640	80.9	\$ 46,963	12.1	\$ 44,167	\$ 9	\$ 71,262
Edmonton	906	370,617	306,551	82.7	39,947	10.8	45,715	6	69,840
All Other Locations	1,438	105,390	84,436	80.1	18,503	17.6	41,575	5	44,031
Total	3,425	\$ 862,696	\$ 703,627	81.6	\$ 105,413	12.2	\$ 131,457	\$ 20	\$ 185,133
First Nations Cas	inos								
All Locations	5	\$ 191,037	\$ 149,459	78.2	\$ 24,639	12.9	\$ 45,077	\$ 7	\$ 62,023
Total All Facilities	3,430	\$ 1,053,733	\$ 853,086	81.0	\$ 130,052	12.3	\$ 176,534	\$ 27	\$ 247,156

¹ Includes the total amount wagered on table games including the total poker rake from poker games (Maximum of \$5 per hand) and tournaments (10 per cent). The operator's fee from the poker rake is included under the expense column.

2011-12¹

	Charity			Prizes/	% of			% of	E	lectronic Gamina		Keno	F	Proceeds
(\$ thousands)	Licences	Т	otal Gross1	Winnings	Gross	E	Expenses	Gross	P	roceeds ²	Proc	eeds ²	to	Charity
Traditional Casinos														
Calgary	1,095	\$	375,567	\$ 303,530	80.8	\$	45,430	12.1	\$	43,970	\$	8	\$	70,585
Edmonton	917		352,080	292,380	83.0		37,129	10.5		46,123		8		68,702
All Other Locations	1,453		98,978	79,031	79.8		17,681	17.9		40,917		5		43,188
Total	3,465	\$	826,625	\$ 674,941	81.7	\$	100,240	12.1	\$	131,010	\$	21	\$	182,475
First Nations Cas	inos													
All Locations	5	\$	174,780	\$ 139,366	79.7	\$	21,542	12.3	\$	42,753	\$	7	\$	56,632
Total All Facilities	3,470	\$	1,001,405	\$ 814,307	81.3	\$	121,782	12.2	\$	173,763	\$	28	\$:	239,107

¹ Includes the total amount wagered on table games including the total poker rake from poker games (Maximum of \$5 per hand) and tournaments (10 per cent). The operator's fee from the poker rake is included under the expense column.

2010-11¹

	Charity			Prizes/	% of		% of	Е	lectronic Gaming		Keno	F	Proceeds
(\$ thousands)	Licences	T	otal Gross1	Winnings	Gross	 Expenses	Gross	_P	roceeds ²	Proc	eeds ²	te	o Charity
Traditional Casino	s												
Calgary	1,087	\$	378,432	\$ 307,012	81.1	\$ 44,173	11.7	\$	42,215	\$	6	\$	69,468
Edmonton	910		319,730	263,290	82.3	34,363	10.7		43,976		6		66,059
All Other Locations	1,444		94,627	75,635	79.9	16,510	17.4		38,199		4		40,685
Total	3,441	\$	792,789	\$ 645,937	81.5	\$ 95,046	12.0	\$	124,390	\$	16	\$	176,212
First Nations Casi	nos												
All Locations	5	\$	178,991	\$ 139,376	77.9	\$ 24,176	13.5	\$	38,916	\$	5	\$	54,360
Total All Facilities	3,446	\$	971,780	\$ 785,313	80.8	\$ 119,222	12.3	\$	163,306	\$	21	\$	230,572

¹ Includes the total amount wagered on table games including the total poker rake from poker games (Maximum of \$5 per hand) and tournaments (10 per cent). The operator's fee from the poker rake is included under the expense column.

² Electronic proceeds and Keno are the commissions paid to charities from electronic gaming.

² Electronic proceeds and Keno are the commissions paid to charities from electronic gaming.

² Electronic proceeds and Keno are the commissions paid to charities from electronic gaming.

Pull Tickets

Highlights

Gross sales from pull tickets generated \$85.9 million in 2012-13 and returned \$59.9 million in prizes to players. Charities paid \$6.1 million in related expenses and earned \$19.9 million in proceeds.

Overview

Pull tickets – also called Nevada or break-open tickets - are an instant-win ticket. They have sealed windows or pull-tabs that open to reveal symbols, letters or numbers that correspond with a specific prize.

Generally, groups licensed to sell pull tickets must sell them from the premises where they provide services to the community in order to ensure that the charity carefully controls sales and protects ticket security. Because of this requirement, usually veteran, fraternal, sport and community associations are eligible to sell pull tickets.

The AGLC also allows charities to sell pull tickets from their program kiosks at shopping malls. Charities conducting events at licensed bingo halls can also sell pull tickets during their licensed bingo events. In this case, the proceeds are pooled monthly and allocated among the charities conducting bingo events during the period. The charity must arrange to buy its pull tickets from a supplier registered with the AGLC. Tickets can only be sold by the charity and its volunteers.

Pull Ticket Proceeds Summary

2012-13¹

(\$ thousands)	Charity Licences	Units Sold	Total Gross	Prizes/ Winning	% of Gross	Е	xpenses	% of Gross	roceeds Charity	% of Gross
Licensed Bingo Fa	cilities									
Calgary	4	17,276	\$ 12,824	\$ 8,854	69.0	\$	1,021	8.0	\$ 2,949	23.0
Edmonton	7	34,030	24,809	17,128	69.0		1,799	7.3	5,882	23.7
All Other Locations	17	49,219	29,085	19,876	68.3		2,051	7.1	7,158	24.6
Total	28	100,525	\$ 66,718	\$ 45,858	68.7	\$	4,871	7.3	\$ 15,989	24.0
Other Locations										
Calgary	33	2,865	\$ 3,873	\$ 2,908	75.1	\$	186	4.8	\$ 779	20.1
Edmonton	20	449	758	548	72.3		31	4.1	179	23.6
All Other Locations	294	11,029	14,518	10,548	72.7		991	6.8	2,979	20.5
Total	347	14,343	\$ 19,149	\$ 14,004	73.1	\$	1,208	6.3	\$ 3,937	20.6
Total All Facilities	375	114,868	\$ 85,867	\$ 59,862	69.7	\$	6,079	7.1	\$ 19,926	23.2

¹ Proceeds for 2012–13 include 2012–13 actual results for pull tickets sold in licensed bingo facilities and accrued results based on 2011–12 for pull tickets sold in all other locations. See page 6 for additional information.

2011-12¹

(\$ thousands)	Charity Licences	Units Sold	Total Gross	Prizes/ Winning	% of Gross	Е	Expenses	% of Gross	-	Proceeds o Charity	% of Gross
Licensed Bingo Fa	cilities										
Calgary	4	17,547	\$ 12,408	\$ 8,551	68.9	\$	1,026	8.3	\$	2,831	22.8
Edmonton	7	35,130	23,702	16,224	68.4		1,787	7.5		5,691	24.0
All Other Locations	17	49,582	27,574	18,829	68.3		2,006	7.3		6,739	24.4
Total	28	102,259	\$ 63,684	\$ 43,604	68.5	\$	4,819	7.6	\$	15,261	24.0
Other Locations											
Calgary	34	3,138	\$ 4,146	\$ 3,129	75.5	\$	191	4.6	\$	826	19.9
Edmonton	21	512	896	655	73.1		42	4.7		199	22.2
All Other Locations	334	10,128	14,625	10,640	72.8		863	5.9		3,122	21.3
Total	389	13,778	\$ 19,667	\$ 14,424	73.3	\$	1,096	5.6	\$	4,147	21.1
Total All Facilities	417	116,037	\$ 83,351	\$ 58,028	69.6	\$	5,915	7.1	\$	19,408	23.3

¹ Proceeds for 2011–12 include 2011–12 actual results for pull tickets sold in licensed bingo facilities and accrued results based on 2010–11 for pull tickets sold in all other locations. See page 6 for additional information.

2010-11¹

(\$ thousands)	Charity Licences	Units Sold	Tota Gross		Prizes/ Winning	% of Gross	Е	xpenses	% of Gross	Proceeds to Charity	
Licensed Bingo Fa	cilities										
Calgary	4	17,094	\$ 11,644	1 \$	7,974	68.5	\$	979	8.4	\$ 2,691	23.1
Edmonton	7	33,115	18,180)	12,329	67.8		1,391	7.7	4,460	24.5
All Other Locations	18	48,716	26,060)	17,768	68.2		1,887	7.2	6,405	24.6
Total	29	98,925	\$ 55,884	! \$	38,071	68.1	\$	4,257	7.6	\$ 13,556	24.3
Other Locations											
Calgary	35	3,188	\$ 4,235	5 \$	3,171	74.9	\$	221	5.2	\$ 843	19.9
Edmonton	23	603	1,097	7	794	72.4		49	4.5	254	23.1
All Other Locations	335	10,191	15,137	7	10,979	72.5		906	6.0	3,252	21.5
Total	393	13,982	\$ 20,469	\$	14,944	73.0	\$	1,176	5.7	\$ 4,349	21.2
Total All Facilities	422	112,907	\$ 76,353	\$	53,015	69.4	\$	5,433	7.1	\$ 17,905	23.5

¹ Proceeds for 2010-11 include 2010-11 actual results for pull tickets sold in licensed bingo facilities and accrued results based on 2009-10 for pull tickets sold in all other locations. See page 6 for additional information.

Raffles

Highlights

In 2012-13, raffles generated \$143.8 million in gross sales and returned \$60.9 million in prizes to players. Charities paid \$32.6 million in related expenses and earned \$50.3 million in proceeds from these raffles.

Overview

A raffle is a lottery where prizes are awarded based on a random draw of tickets purchased by players. Prizes for raffles must be at least 20 per cent and expenses no more than 30 per cent of the total ticket value. Only approved expenses required to conduct the raffle may be deducted. Only licensed charitable or religious groups can conduct raffles. Examples of raffles are: 50/50 draws, home lotteries, car and cash raffles, and sports raffles such as hockey pools.

There are two types of licences: one for raffles with a total ticket value greater than \$10,000, and one for raffles under \$10,000. Eligibility for both types of raffle licences is determined by the AGLC. The AGLC issues licences for raffles with the larger ticket value, while Alberta registry agents can issue licences for the smaller amounts. Eligible charitable and religious organizations can also apply for raffle licences under \$10,000 online using their AGLC internet account. For more information on the AGLC internet account see page 8 of this report. Charities must be registered with the AGLC for both kinds of raffles.

Raffle Proceeds Summary

2012-13¹

(\$ thousands)	Charity Licences	То	tal Gross	,	Prizes/ Winnings	% of Gross	ı	Expenses	% of Gross	-	Proceeds o Charity	% of Gross
Raffles Over \$10,000												
Calgary	48	\$	39,133	\$	18,066	46.2	\$	11,580	29.6	\$	9,487	24.2
Edmonton	49		34,693		17,005	49.0		10,367	29.9		7,321	21.1
All Other Locations	188		49,790		19,844	39.9		9,978	20.0		19,968	40.1
Total	285	\$	123,616	\$	54,915	44.4	\$	31,925	25.8	\$	36,776	29.8
Raffles Under \$10,00	0											
Calgary	1,595	\$	3,543	\$	751	21.2	\$	155	4.4	\$	2,637	74.4
Edmonton	1,646		2,562		740	28.9		91	3.6		1,731	67.5
All Other Locations	6,412		14,119		4,488	31.8		459	3.3		9,172	64.9
Total	9,653	\$	20,224	\$	5,979	29.6	\$	705	3.5	\$	13,540	66.9
Total All Facilities	9,938	\$	143,840	\$	60,894	42.3	\$	32,630	22.7	\$	50,316	35.0

¹ Proceeds for 2012–13 include 2012–13 actual results for raffles with gross sales under \$10,000 and accrued results based on 2011–12 for raffles with gross sales over \$10,000. See page 6 for additional information.

2011-12¹

(\$ thousands)	Charity Licences	То	tal Gross	Prizes/ Winnings	% of Gross	ı	Expenses	% of Gross	-	Proceeds o Charity	% of Gross
Raffles Over \$10,000)										
Calgary	56	\$	34,842	\$ 15,628	44.9	\$	9,907	28.4	\$	9,307	26.7
Edmonton	53		55,962	23,814	42.6		16,302	29.1		15,846	28.3
All Other Locations	169		31,627	16,734	52.9		7,072	22.4		7,821	24.7
Total	278	\$	122,431	\$ 56,176	45.9	\$	33,281	27.2	\$	32,974	26.9
Raffles Under \$10,00	00										
Calgary	1,287	\$	2,796	\$ 596	21.3	\$	87	3.1	\$	2,113	75.6
Edmonton	1,514		2,468	709	28.7		105	4.3		1,654	67.0
All Other Locations	5,138		11,318	3,543	31.3		552	4.9		7,223	63.8
Total	7,939	\$	16,582	\$ 4,848	29.2	\$	744	4.5	\$	10,990	66.3
Total All Facilities	8,217	\$	139,013	\$ 61,024	43.9	\$	34,025	24.5	\$	43,964	31.6

¹ Proceeds for 2011–12 include 2011–12 actual results for raffles with gross sales under \$10,000 and accrued results based on 2010–11 for raffles with gross sales over \$10,000. See page 6 for additional information.

2010-11¹

(\$ thousands)	Charity Licences	То	tal Gross	,	Prizes/ Winnings	% of Gross	ı	Expenses	% of Gross	-	Proceeds o Charity	% of Gross
Raffles Over \$10,000												
Calgary	55	\$	37,273	\$	16,448	44.1	\$	10,846	29.1	\$	9,979	26.8
Edmonton	57		45,796		21,472	46.9		13,116	28.6		11,208	24.5
All Other Locations	180		35,130		18,077	51.5		7,624	21.7		9,429	26.8
Total	292	\$	118,199	\$	55,997	47.4	\$	31,586	26.7	\$	30,616	25.9
Raffles Under \$10,00	0											
Calgary	951	\$	2,293	\$	477	20.8	\$	85	3.7	\$	1,731	75.5
Edmonton	1,213		2,051		594	29.0		72	3.5		1,385	67.5
All Other Locations	4,177		9,125		3,071	33.7		359	3.9		5,695	62.4
Total	6,341	\$	13,469	\$	4,142	30.8	\$	516	3.8	\$	8,811	65.4
Total All Facilities	6,633	\$	131,668	\$	60,139	45.7	\$	32,102	24.4	\$	39,427	29.9

¹ Proceeds for 2010–11 include 2010–11 actual results for raffles with gross sales under \$10,000 and accrued results based on 2009–10 for raffles with gross sales over \$10,000. See page 6 for additional information.

Licence Fees

Licence Fee per Type of Event

Bingo	At a licensed bingo facility	\$30 per event
	Not at a licensed bingo facility	
	Events with yearly sales of \$150,000 or less	No charge
	Events with yearly sales of over \$150,000	\$30 per event
Casino	Not at fairs or exhibitions	\$15 per table per day (excludes poker)
	At fairs or exhibitions	\$35 per table per day (excludes poker)
Pull Ticket		\$10 per set of sealed, boxed or
		bagged tickets
Raffle	Less than \$10,000	No charge ¹
	More than \$10,000 but less than \$100,000 total	
	ticket value	\$150
	More than \$100,000 but less than \$1 million total	
	ticket value	\$500
	\$1 million or more	\$1,000
	Authorizing lottery scheme involving prize bonds	\$10,000

¹ Licences for raffles under \$10,000 which are issued from Alberta registry agents include an administration fee charged by the registry agent to process the licence application

Facility Licence Fees¹

Bingo Facility Licence	Class A Facility	No charge
	Class B Facility	\$500
Casino Facility Licence		\$500

¹ The AGLC receives facility licence fees directly from the facility operator.

Licence Fees Collected

(\$ thousands)	Bingo Events	Casino Events	Pull Tickets	Raffles	To	tal Fees Collected
2008-09	\$ 764	\$ 1,772	\$ 926	\$ 87	\$	3,549
2009-10	625	1,655	1,062	93	\$	3,435
2010-11	590	1,653	710	90	\$	3,043
2011-12	584	1,632	669	93	\$	2,978
2012-13	584	1,624	685	95	\$	2,988

Contact Information

For more information on charitable gaming, eligibility, use of proceeds or the GAIN program, please contact the AGLC by phone during business hours, or by fax or by email anytime.

AGLC Offices

Remember you can dial 310-0000 toll-free to access any of these offices. Also check out the AGLC website at aglc.ca.

St. Albert	Red Deer	Lethbridge
50 Corriveau Avenue	3, 7965-49 Avenue	3103 – 12 Avenue N
St. Albert, AB T8N 3T5	Red Deer, AB T4P 2V5	Lethbridge, AB T1H 5P7
TEL 780-447-8600 or	TEL 403-314-2656	TEL 403-331-6500
1-800-272-8876		
Calgary	Grande Prairie	
Calgary 110, 6715 – 8 Street NE	Grande Prairie Suite 100, 11039 78 Avenue	
3 ,		
110, 6715 – 8 Street NE	Suite 100, 11039 78 Avenue	

Charitable Gaming Licensing forms, the Charitable Gaming Policies Handbook, and the Host First Nations Charitable Casino Policies Handbook are available on the AGLC website at aglc.ca

If You Have Questions

Charitable gaming licensing forms, the Charitable Gaming Policies Handbook, and the Host First Nations Charitable Casino Policies Handbook are available on the AGLC website at aglc.ca.

I have	About	May I speak to
Bingo Questions	Bank Accounts, Financial Reporting	A Bingo Financial Review Clerk
	Licensing, Use of Proceeds	A Bingo Licensing Clerk
Casino Questions	Bank Accounts, Financial Reporting	A Casino Financial Review Clerk
	Licensing, Use of Proceeds	A Casino Licensing Clerk
Pull Ticket Questions	Bank Accounts, Financial Reporting	A Pull Ticket Financial Review Clerk
	Licensing, Use of Proceeds	A Pull Ticket Licensing Clerk
Raffle Questions	Bank Accounts, Financial Reporting	A Raffle Financial Review Clerk
	Licensing, Use of Proceeds	A Raffle Licensing Clerk
GAIN Program Questions	Additional Information	The GAIN Program Administrator
	Registration Questions	The GAIN Program Administrator
Eligibility Questions	Eligibility for gaming licences	An Eligibility Analyst

Additional copies of this publication or the annual report for the AGLC are available on the AGLC's website at aglc.ca or by contacting:

Alberta Gaming and Liquor Commission

Strategic Communications

TWITTER @AGLCdotCA

FACEBOOK https://www.facebook.com/pages/AGLC/270165989793659

YOUTUBE http://www.youtube.com/user/AGLCdotCA

TOLL FREE 1-800-272-8876

50 Corriveau Avenue St. Albert, AB T8N 3T5 780-447-8600

If gambling is a concern for you or someone you know, please call the Alberta Health Services.

Addiction Help-Line, toll-free at 1-866-332-2322 (24 hours a day). Information and support is completely confidential.



ISBN 978-1-4601-1481-0

Printed in Canada

FSC LOGO